Educational Goal Report

Dr. Heidi Cate, Superintendent

Stacey Martinez, Senior School Leader

Community School Programs

Lighthouse Academy South – Community, Anchor, & Juvenile Justice Institute (JJI)

2022-2023 Goals:

Academic

In the 2022-2023 school year, Lighthouse community students will show growth in credits earned versus attempted as well as growth in standards mastered versus attempted.

NWEA Map Growth

In the 2022-2023 school year, Lighthouse community students will show significant growth between two NWEA map windows in both reading and math.

Pro-Social Skills

In the 2022-2023 school year, Lighthouse community students will overall increase pro-social skills and show a decrease in negative behaviors as seen through the number of referrals reported through RTC referrals, suspensions, and SRSS data.

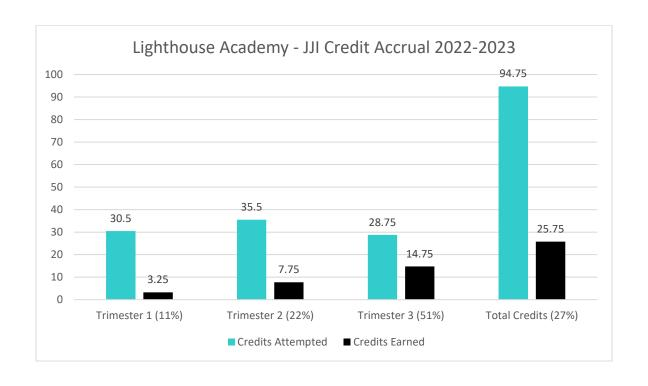
<u>Academic</u>

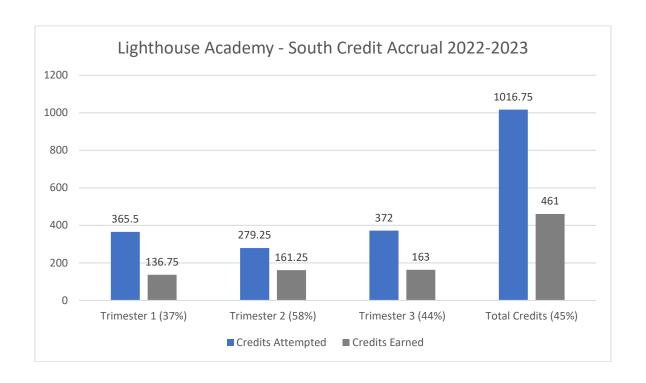
Lighthouse Academy – Juvenile Justice Institute:

	Standards Attempted		Standards Mastered			Total Percentage			
Trimester	Tri 1	Tri 2	Tri 3	Tri 1	Tri 2	Tri 3	Tri 1	Tri 2	Tri 3
Math	n/a	n/a	9	n/a	n/a	9	n/a	n/a	100%
English	30	59	42	14	24	37	47%	40%	71%
SS	n/a	n/a	n/a	n/a	n/a	n/a	n/a	n/a	n/a
Science	n/a	n/a	n/a	n/a	n/a	n/a	n/a	n/a	n/a
Total	30	59	51	14	24	46	47%	40%	86.5%

Lighthouse Academy South - Community:

	Standards		St	Standards		Total	Total Percentage		
	Attempted			Mastered					
Trimester	Tri 1	Tri 2	Tri 3	Tri 1	Tri 2	Tri 3	Tri 1	Tri 2	Tri 3
Math	524	426	551	297	297	363	57%	70%	66%
English	516	549	807	235	283	358	45%	52%	44%
SS	1516	1102	2281	920	608	1294	61%	55%	57%
Science	746	920	840	484	477	352	65%	52%	42%
Total	3302	2997	4479	1936	1665	2367	59%	55%	53%





NWEA Map Growth

LA JJI NWEA Map Growth Summary 22-23 School Year

Overall Total Percentage of		Reading
Students who Met Significant Growth Targets:	43%	71%

LA South Community NWEA Map Growth Summary - 2022-2023 School Year

Overall Total Percentage of Students who Met Significant		Reading
Growth Targets:	66%	64%

Pro-Social Skills

Lighthouse Academy JJI RTC & Suspension Data 22-23							
	Trimester 1	Trimester 2	Trimester 3	Total			
Avg. RTC Referrals per Week	0.6	0	0.2	0.24			
# of In-School Suspensions	0	0	1	1			
# of Out-of-School Suspensions	4	0	5	9			
# of Non-Referral Breaks/Regroups	69	45	66	180			

Lighthouse Academy Anchor RTC & Suspension Data 22-23							
	Trimester 1	Trimester 2	Trimester 3	Total			
Avg. RTC Referrals per Week	0.27	0.31	0.07	0.22			
# of In-School Suspensions	0	0	1	1			
# of Out-of-School Suspensions	2	5	0	7			
# of Non-Referral Breaks/Regroups	229	389	315	933			

Lighthouse Academy South (Comm) RTC & Suspension Data 22-23 Trimester 3 Trimester 1 Trimester 2 Total Avg. RTC 10.9 10.4 4 8.12 Referrals per Week # of In-School 6 5 1 12 Suspensions # of Out-of-School 25 24 24 73 Suspensions # of Non-Referral 396 433 381 1210 Breaks/Regroups

2022 -2023 School Year Attendance Reports

Lighthouse Academy – South Community

Average Daily Enrollment	90.7
Average # of Days a student was enrolled	39.8
Average Daily Attendance (# of students attending on any given day, average of)	74.0

Lighthouse Academy – JJI

Average Daily Enrollment	6.77
Average # of Days a student was enrolled	40.8
Average Daily Attendance (# of students attending on any given day, average of)	3.93

JJI

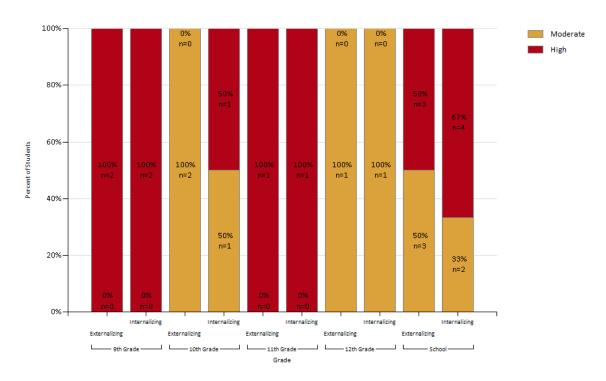
SRSS Results by Grade - School

District: Lighthouse Academy **School:** Lighthouse Academy - Juvenile Justice Institute

School Year: 2022-2023

Term: Winter

Behavior(s): Externalizing, Internalizing

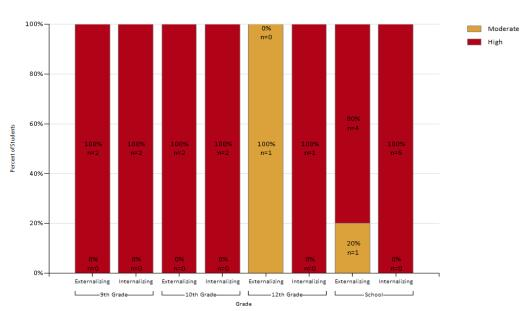


SRSS Results by Grade - School

District: Lighthouse Academy School: Lighthouse Academy - Juvenile Justice Institute School Year: 2022-2023

Term: Spring

Behavior(s): Externalizing, Internalizing



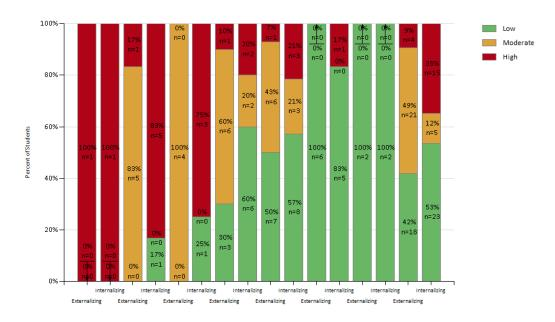
South Community

SRSS Results by Grade - School

District: Lighthouse Academy **School:** Lighthouse Academy - South Campus

School Year: 2022-2023

Term: Fall Behavior(s): Externalizing, Internalizing

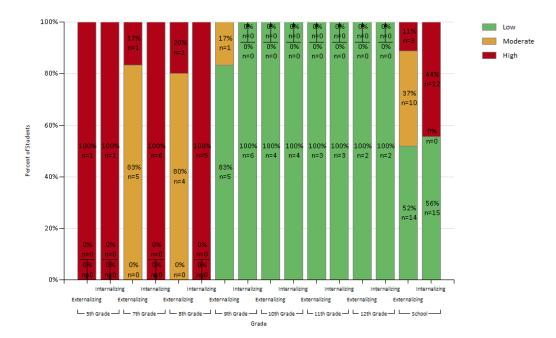


SRSS Results by Grade - School

District: Lighthouse Academy School: Lighthouse Academy - South Campus School Year: 2022-2023

Term: Winter

Behavior(s): Externalizing, Internalizing

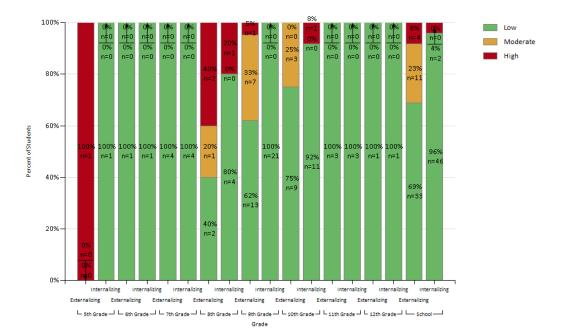


SRSS Results by Grade - School

District: Lighthouse Academy **School**: Lighthouse Academy - South Campus

School Year: 2022-2023

Term: Spring
Behavior(s): Externalizing, Internalizing



Printed on 7/6/2023 by Stacey Martinez